




DYNAPRO SLIDE SYSTEM

Synchronized full extension concealed undermount slides. Precision in movement, design, and comfort.







To create a product innovation is one thing. To establish it is quite another. To successfully develop product innovations – that is our business. Dynapro proves that.

A slight pull and a gentle push.

With a drawer as technically advanced as Dynapro, you will find many enhanced features. The ease in which Dynapro pulls open is smooth and comfortable. But Dynapro's closing action is what makes an impression. Whether it is the standard soft-closing action or a mechanically enhanced soft-closing action, Dynapro drawers pull closed with a smooth, gentle motion that is nothing short of amazing.



DYNAPRO SLIDE SYSTEM

Efficient. Effective. Concealed. Dynapro undermount slides for wood drawers and Vionaro drawers combine intelligent features plus superb gliding action for today's traditional and contemporary cabinetry.



Synchronization achieves smooth operation without a sound.

In contrast to conventional undermount slide systems, Dynapro features a synchronization mechanism. The mechanical synchronization of each individual slide ensures enhanced comfort and movement without annoying sounds or resistance. The operating function of Dynapro remains unchanged even when moving heavy loads of up to 132 lb.

Abrasion-resistant nylon rollers ensure smooth and even operation. Available for drawer material ranging from 12.7mm (1/2") to 19mm (3/4").



4D adjustment for perfect alignment: height, side, depth, and tilt adjustment

Dynapro undermount slides offer a variety of Front Locking Devices to provide two, three, or fourdimensional adjustments. The drawer can be adjusted side-to-side, height, depth, and tilt. With the option of 4-dimensional adjustment, precise alignment of the drawer fronts is extremely easy. All of the adjustments are simple operations and easily performed without the use of tools. With the Dynapro adjustments, you can achieve perfect alignment.



The Vionaro drawer combined with Dynapro is a perfect match for a new drawer system.

With the introduction of the Vionaro drawer system, Dynapro becomes a multifunctional system for wood drawers and metal drawers. The Vionaro slim line metal drawer sides rest on top of the Dynapro concealed slide system offering the next step in drawer technology. Two drawer types using the same concealed undermount slide with outstanding running performance, a high load carrying capacity, and a low pull-out force.



Four options for closing comfort.

Dynapro features a liquid damper Soft-close technology for an exceptionally smooth closing action. Soft-close gently slows the drawers and pulls them to the fully closed position. Tipmatic is a touch activated mechanism that makes it possible to open drawers with a gentle push on the drawer front. Tipmatic Soft-close has the same opening action with the added benefit of the soft-closing action. The Sensomatic electronic touchto-open system makes it possible to create large, handle-free drawers that open with a gentle push on the front and the closing is just as smooth with another gentle push.

Dynapro





	Description	Adjustment	Page
	Features & Benefits		6
	Technical Information		8
	Dynapro 16 (2D) Optional 3-Dimensional Adjustment Face frame or frameless Integrated Soft-close, full extension For 16mm (5/8") material 	 Front locking device selection provides: Height adjustment (max +3.5mm) Side adjustment (max ±1.5mm) Depth adjustment (max 3.0mm forward) 	14
	Dynapro 16 (3D) • Optional 4-Dimensional Adjustment • Face frame or frameless • With tilt adjustment • Integrated Soft-close, full extension • For 16mm (5/8") material	 Front locking device selection provides: Height adjustment (max +3.5mm) Side adjustment (max ±1.5mm) Tilt adjustment (max ±4.0mm) Depth adjustment (max 3.0mm forward) 	18
	Dynapro 16 (3D) Heavy Duty• Optional 4-Dimensional Adjustment• Face frame or frameless• With tilt adjustment• Extended lengths• Integrated Soft-close, full extension• For 16mm (5/8") material	 Front locking device selection provides: Height adjustment (max +3.5mm) Side adjustment (max ±1.5mm) Tilt adjustment (max ±4.0mm) Depth adjustment (max 3.0mm forward) 	22
	 Dynapro 16 Tipmatic Integrated Tipmatic For drawers without pulls Full extension 	 Front locking device selection provides: Height adjustment (max +3.5mm) 	24
	Dynapro 16 Tipmatic Soft-close• For 16mm (5/8") material• Tool-free assembly• Works with all Dynapro types		26
All and a second	 Dynapro Base Panel and Pull Out Shelf Frameless, for 16mm (5/8") material Integrated Soft-close, full extension 	 Front locking device selection provides: Height adjustment (max +3.5mm) 	28
	 Dynapro 19 (2D) Optional 3-Dimensional Adjustment Face frame or frameless Integrated Soft-close, full extension For 19mm (3/4") material 	 Front locking device selection provides: Height adjustment (max +3.5mm) Side adjustment (max ±1.5mm) Depth adjustment (max 3.0mm forward) 	30
	 Dynapro 19 (3D) Optional 4-Dimensional Adjustment Face frame or frameless With tilt adjustment Integrated Soft-close, full extension For 19mm (3/4") material 	 Front locking device selection provides: Height adjustment (max +3.5mm) Side adjustment (max ±1.5mm) Tilt adjustment (max ±4.0mm) Depth adjustment (max 3.0mm forward) 	32
	Dynapro 19 (3D) Heavy Duty• Optional 4-Dimensional Adjustment• Face frame or frameless• 3-dimensional with tilt adjustment• Extended lengths• Integrated Soft-close, full extension• For 19mm (3/4") material	 Front locking device selection provides: Height adjustment (max +3.5mm) Side adjustment (max ±1.5mm) Tilt adjustment (max ±4.0mm) Depth adjustment (max 3.0mm forward) 	38
	Dynapro 19 Tipmatic Soft-close• For 19mm (3/4") material• Tool-free assembly• Works with all Dynapro types		40
	Accessories		42
	SensomaticAutomatic soft touch drawer openingVarious mounting options	Adjustable opening strength	44

Features and Benefits

Dynapro

Features



- Synchronization for smooth, silent operation
- · Slide is concealed to give a full view of finely crafted drawers
- Self-latching front locking devices have comfortable release levers for drawer removal
- For drawer material thickness: 12.7mm (1/2") to 19mm (3/4")
- Support roller for uniform drawer front height
- Fully enclosed liquid damper softly glides drawers to a stop
- 2D, 3D, and 4D adjustment height, side, depth, and tilt is simple, tool-free, and easily accessible
- · Easy to open with a low pull-out force
- For drawers up to 48" wide
- Wide drawer member provides stability between cabinet and drawer member
- Meet and exceeds ANSI/BHMA A156.9 standard, Grade 1

Multiple cleats

connect immediately with front locking device at installation for maximum connection between the drawer slide and front locking device.



Dynapro's synchronization allows drawers to move quietly and without any resistance. Even with a load capacity of up to 132 lb the running performance remains unchanged.

Features


- Wear resistant nylon rollers ensure quiet and precise running characteristics
- Synchronized full extension
- Face frame and frameless applications
- 100 lb dynamic load for Dynapro Standard
- 110 lb dynamic load for Dynapro Extended lengths
- 132 lb dynamic load for Dynapro Heavy Duty
- Minimal drawer front gap using adjustable front locking device
- Extended lengths for 24", 27", and 30" drawers



Enclosed liquid damper offers the latest closing technology.

Abrasion resistant nylon rollers

ensure smooth and even operation.





Tipmatic Soft-close for handle-free drawers



Synchronization

for smooth, silent operation, excellent running performance

Technical Information

Dynapro

2D and 3D Front Locking Device with Height, Side, and Depth Adjustment

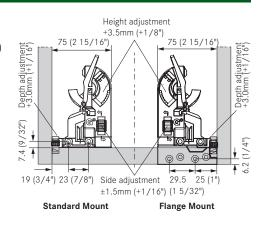
3D Locking Devices





- Provides 2D or 3D adjustment for drawers
- For all drawer applications up to 48" in width
- Minimum inside drawer width 150mm (5 7/8")
- Lightweight, high strength material
- Height adjustment range: +3.5mm
- Side adjustment range: ±1.5mm
- Depth adjustment range: +3.0mm forward adjustment (3D version only)

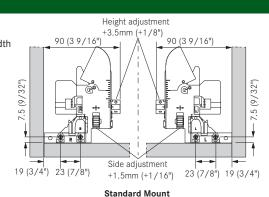
Pre-drilling recommended Ø2.5mm (3/32") Patent Pending



Front Locking Device with Height and Side Adjustment

- Provides 2D adjustment for drawers
- For all drawer applications up to 48" in widthMinimum inside drawer width
- 180mm (7 3/32")
- Height adjustment range: +3.5mm
- Side adjustment range: max ± 1.5 mm

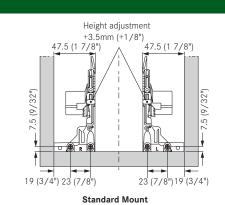
Pre-drilling recommended Ø2.5mm (3/32")



Narrow Front Locking Device with Height Adjustment

- Provides height adjustment for drawers
- For all narrow drawer applications
- Minimum inside drawer width 95mm (3 3/4")
- Height adjustment range: +3.5mm

Pre-drilling recommended Ø2.5mm (3/32")

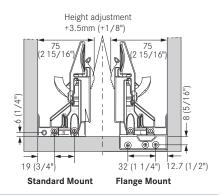


Eco Front Locking Device with Height Adjustment



- Provides height adjustment for drawers
- For all drawer applications up to 48" in width
- Minimum inside drawer width 150mm (5 7/8")
- Height adjustment range: +3.5mm

Pre-drilling recommended Ø2.5mm (3/32")

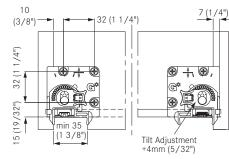


Tilt Adjustment Adapter



- Provides tilt adjustment for Dynapro 3D, Dynapro heavy duty 3D, and Dynapro extended lengths 3D
- Tilt adjustment range: +4mm (5/32")
- For frameless or face frame applications

Pre-drilling recommended Ø2.5mm (3/32")



Rear Mounting Brackets for Face Frame Applications

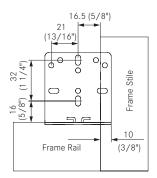
Rear Mounting Bracket for 12" - 21" Slides



• For 12" - 21" drawers

• For face frame application

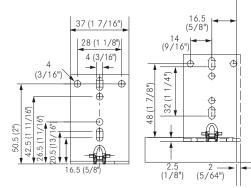
Pre-drilling recommended Ø2.5mm (3/32")



Narrow Rear Mounting Bracket for 12" - 21" Slides

- For 12" 21" drawers
- For face frame application with narrow recess of side panel

Pre-drilling recommended Ø2.5mm (3/32")

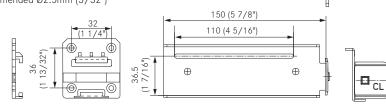


Rear Mounting Socket for 9" Slides



- For 9" drawer
- For face frame application
- For installation depth min 273mm (10 3/4") to 352mm (13 7/8")

Pre-drilling recommended Ø2.5mm (3/32")



Technical Information

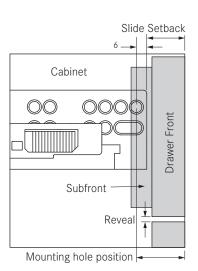
Inset drawer applications



- For inset drawer application with subfronts
- For face frame and frameless applications
- Use corresponding charts based on front locking device to determine slide setback

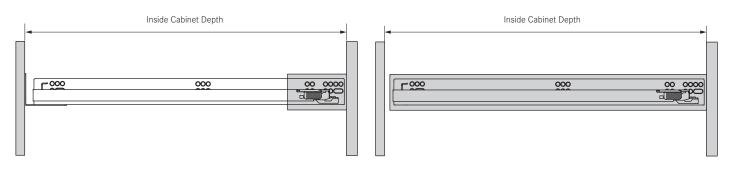
IMPORTANT

To determine the correct application Grass strongly recommends a trial mounting for all slides.



Face Frame Inset Drawer with Partial Blockout

Frameless Inset Drawer with Full Blockout



Narrow Front Locking Device

Slide Setback for Front Locking Devices

Front Locking Device



			Drawer Front Thickness				
			12.7	16	19	22	
s			1/2"	5/8"	3/4"	7/8"	
kne	19	3/4"	18.2	21.5	24.5	27.5	
Thio	16	5/8"	15.7	19	22	25	
Subfront Thickness	12.7	1/2"	15.7	19	22	25	
Subf					Slide	Setback	

For Subfront 12,13,14,15,16: Slide Setback = Drawer Front + 3mm For Subfront 17,18,19: Slide Setback = Drawer Front + Subfront - 13.5mm



			Drawer Front Thickness					
			12.7	16	19	22		
ss			1/2"	5/8"	3/4"	7/8"		
Subfront Thickness	19	3/4"	18.2	21.5	24.5	27.5		
Thic	16	5/8"	15.7	19	22	25		
ront	12.7	1/2"	15.7	19	22	25		
Subf					Slide	Setback		

For Subfront 12,13,14,15,16: Slide Setback = Drawer Front + 3mm For Subfront 17,18,19: Slide Setback = Drawer Front + Subfront - 13.5mm



Eco Front Locking Devic

			Drawer Front Thickness					
			12.7	16	19	22		
ss			1/2"	5/8"	3/4"	7/8"		
kne	19	3/4"	18.2	21.5	24.5	27.5		
Subfront Thickness	16	5/8"	15.7	19	22	25		
ront	12.7	1/2"	15.7	19	22	25		
Subi					Slide	Setback		

For Subfront 12,13,14,15,16: Slide Setback = Drawer Front + 3mm For Subfront 17,18,19: Slide Setback = Drawer Front + Subfront - 13.5mm

Slide Setback for 2D and 3D Front Locking Devices

3D Flanged Front Locking Device



			Drawer Front Thickness					
			12.7	16	19	22		
ss			1/2"	5/8"	3/4"	7/8"		
Subfront Thickness	19	3/4"	18.2	21.5	24.5	27.5		
Thio	16	5/8"	18.2	21.5	24.5	27.5		
ront	12.7	1/2"	18.2	21.5	24.5	27.5		
Subf					Slide	Setback		

22

7/8"

29.0

26.0

26.5

Slide setback for inset application based on depth adjuster fully retracted

3D Front Locking Device



Slide setback for inset application based on depth adjuster fully retracted

2D Flanged Front Locking Device



			Drawer Front Thickness					
			12.7	16	19	22		
ss			1/2"	5/8"	3/4"	7/8"		
kne	19	3/4"	18.2	21.5	24.5	27.5		
Thio	16	5/8"	18.2	21.5	24.5	27.5		
Subfront Thickness	12.7	1/2"	18.2	21.5	24.5	27.5		
Subf					Slide	Setback		

Slide Setback = Drawer Front + 5.5mm

2D Front Locking Device



			Drawer Front Thickness				
			12.7	16	19	22	
ss			1/2"	5/8"	3/4"	7/8"	
kne	19	3/4"	18.2	21.4	24.6	27.5	
Subfront Thickness	16	5/8"	16.2	19.4	22.6	25.5	
	12.7	1/2"	17.2	20.4	23.6	26.5	
Subf					Slide	Setback	

Slide Setback = Drawer Front + 5.5mm (Based on depth adjuster fully retracted)

Technical Information

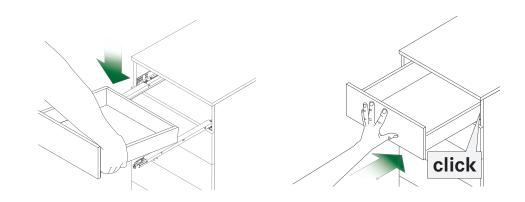
Dynapro

Dynapro Application

- For drawer material from 12.7mm (1/2") up to 19mm (3/4")
- For frameless or face frame application
- · Use rear bracket or blockout for face frame application · Heavy duty and extended length slides must be blocked out for face frame application See 8 B BEE

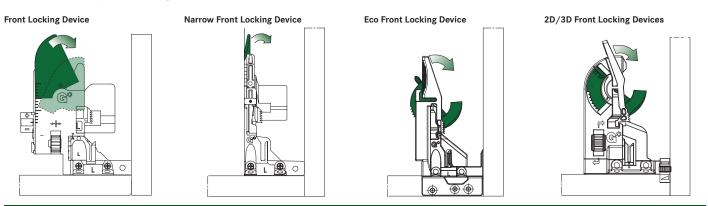
Inserting the Drawer

Place drawer on extended Dynapro slide and push in until it engages audibly



Disengaging the Drawer

Pull the drawer out, squeeze the locking device levers and lift drawer from the slide.



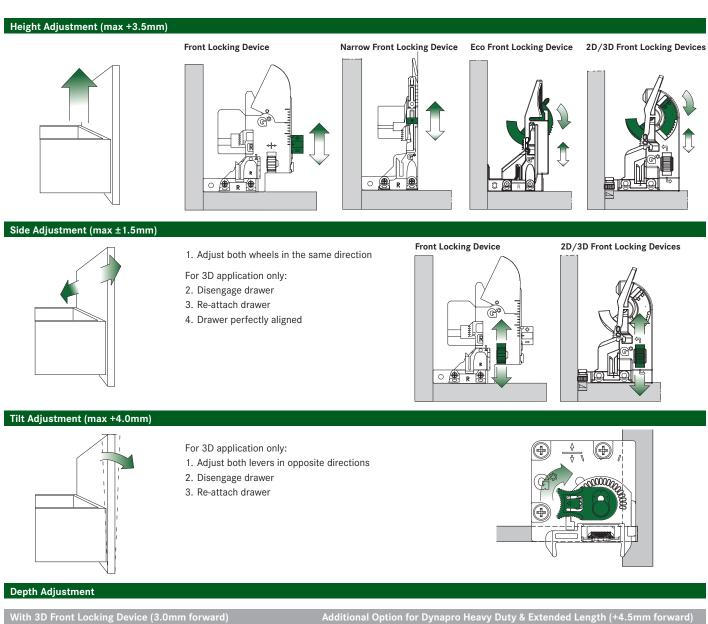
Weight Capacities per Pair of Slides



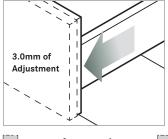
Dynapro and Tipmatic: 100 lb dynamic load rating, 100 lb static load rating Dynapro Heavy Duty: 132 lb dynamic load rating, 150 lb static load rating Dynapro Extended Lengths: 110 lb dynamic load rating, 125 lb static load rating

Dynapro meets and exceeds the minimum requirements of ANSI/BHMA A156.9 Standard, Grade 1 Tested in frameless cabinetry using a minimum of 4 mounting screws





With 3D Front Locking Device (3.0mm forward)



Adjustment

For up to 3.0mm of forward adjustment turn both adjustment wheels toward outside of drawer.

Removal & Insertion

For heavy duty & extended length application only:

- 1. Removal: Press in on tab with screwdriver. Rotate and remove fitting.
- 2. Insertion: Insert depth fitting and rotate to lock. Fitting tab snaps into place.

Adjustment

Adjust left and right adjustment screws simultaneously in opposite directions

1 Removal (2) Insertion

Screwdriver is required for removal of the standard fitting.

Adjustment



Dynapro 16, Full Extension Slide, 2D

Integrated Soft-close with optional 3-dimensional adjustment for 16mm (5/8") drawer material

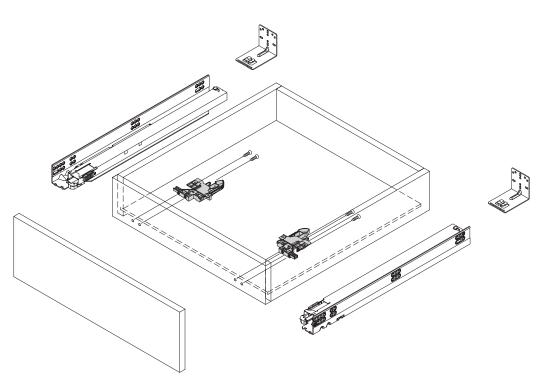


- Face frame or frameless applications from 12.7mm (1/2") up to 16mm (5/8") drawer material
- Full extension with a synchronized mechanism
- Fully enclosed soft-close liquid damping system
- Self-latching front locking devices have easy release levers for drawer removal and installation
- Height adjustment +3.5mm with suitable front locking device
- Side adjustment $\pm 1.5 \text{mm}$ with suitable front locking device
- Depth adjustment +3.0mm forward with suitable front locking device
- 100 lb load rating (45 kg)

Dynapro 16 Full Extension Slide, 100 lb (45 kg)



Drawer Length	Nominal Length	Min Installation Depth	Max Installation Depth	Item No.	PU
229 (9")	262 (10 5/16")	273 (10 3/4")	352 (13 7/8")	F130135013604	5
305 (12")	323 (12 23/32")	327 (12 7/8")	370 (14 9/16")	F130135014604	5
381 (15")	399 (15 23/32")	403 (15 7/8")	446 (17 9/16")	F130135015604	5
457 (18")	475 (18 11/16")	479 (18 27/32")	522 (20 9/16")	F130135016604	5
533 (21")	551 (21 11/16")	555 (21 27/32")	598 (23 17/32")	F130135019604	5
457 (18")*	475 (18 11/16")	479 (18 27/32")	522 (20 9/16")	F130135016204U	5*
533 (21")*	551 (21 11/16")	555 (21 27/32")	598 (23 17/32")	F130135019204U	5*
PU 5* = bulk					



PU - Packaging unit

Descriptio		Adjustments	Item No.	PU
(Must orde	r separately)			
Front locki	ng device, left	height, side	F134125000633	200
Front locki	ng device, right	height, side	F134125001633	200
Front locki	ng device, set	height, side	F134101400104	5
2 3D Flanged	I front locking device, left	height, side, depth	F134108942233	200
3D Flanged	front locking device, right	height, side, depth	F134108943233	200
3 3D Front Ic	cking device, left	height, side, depth	F134108947233	200
3D Front Ic	cking device, right	height, side, depth	F134108948233	200
4 2D Flanged	I front locking device, left	height, side	F134108944233	200
2D Flanged	front locking device, right	height, side	F134108945233	200
5 2D Front lo	cking device, left	height, side	F134108950233	200
2D Front Ic	cking device, right	height, side	F134108951233	200
6 Narrow fro	nt locking device, left	height	F134100699233	200
Narrow fro	nt locking device, right	height	F134100700233	200
7 Eco front lo	ocking device, left	height	F134101221233	200
Eco front lo	ocking device, right	height	F134101222233	200
Eco front lo	ocking device, set	height	F134101220517	5
8 Eco flanged	front locking device, left	height	F134116420233	200
Eco flanged	front locking device, right	height	F134116421233	200
Eco flange	front locking device, set	height	F134116422204	5

0
0
3
0
G CARA
0
0
8 8 8 8 8 8 8 8 8 8 8 8 8 8 8 8 8 8 8

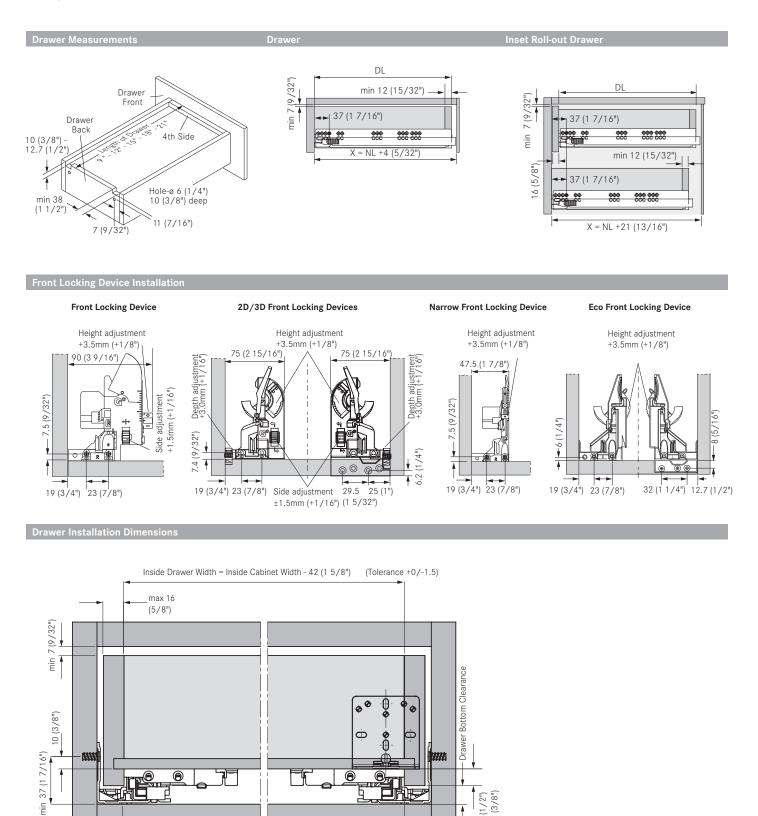
Rear Mounting Brackets

9

Description	Item No.	PU
(Must order separately)		
Rear mounting brackets, non-handed for 12"-21" slides, each	7950.VE300	300
Narrow rear mounting brackets, non-handed for 12"-21" slides, each	7951.VE300	300
Rear mounting sockets for 9" slides, set	00433-37	5
Set Includes: left and right sockets, (4) #M5 x 8 screw		

Dynapro 16, Full Extension Slide, 2D

Integrated Soft-close with optional 3-dimensional adjustment for 16mm (5/8") drawer material



Ę

21 (13/16")

max 12.7 (1/2") min 10 (3/8")

DL = drawer length ICW = inside cabinet width IDW = inside drawer width NL = nominal length X = minimum installation depth

Minimum inside drawer width determined by front locking device. See page 8.

Inside Cabinet Width

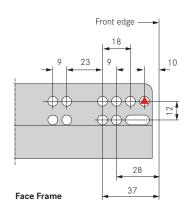
d

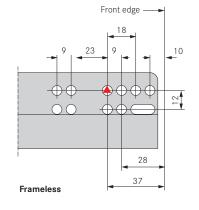
21 (13/16")

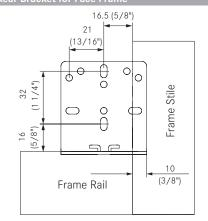


	Drawer Material Thickness	16mm (5/8")
ĺ	Dynamic Load	100 lb (45 kg)
	Static Load	100 lb (45 kg)

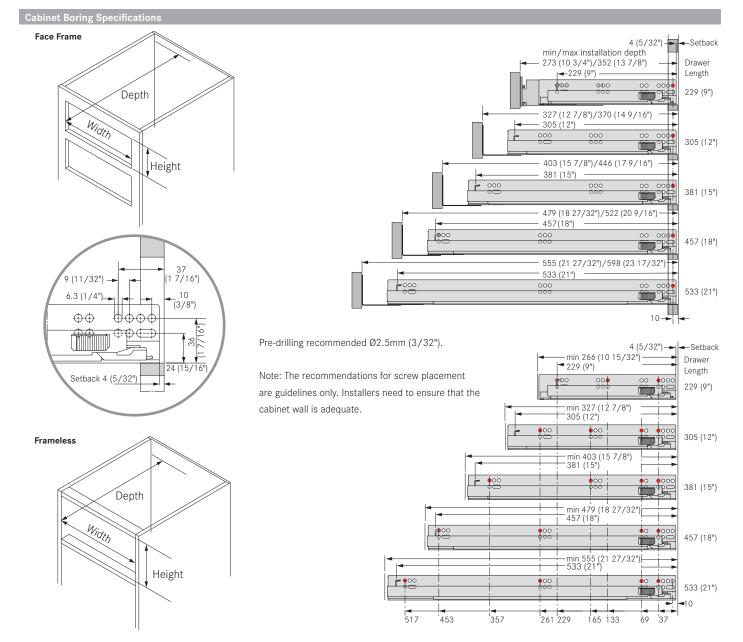
Mounting Position for Front Cabinet Profile







See page 9 for additional rear mounting brackets



Dynapro 16, Full Extension Slide, 3D

Integrated Soft-close with optional 4-dimensional adjustment for 16mm (5/8") drawer material

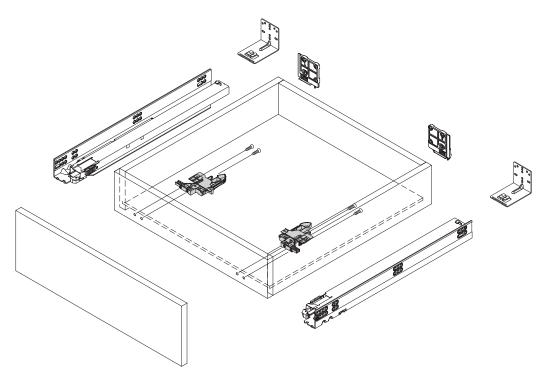


- Face frame or frameless applications from 12.7mm (1/2") up to 16mm (5/8") drawer material
- Full extension with a synchronized mechanism
- Fully enclosed soft-close liquid damping system
- Self-latching front locking devices have comfortable release levers for drawer removal and installation
- Height adjustment +3.5mm with suitable front locking device
- Side adjustment $\pm 1.5 \text{mm}$ with suitable front locking device
- Tilt adjustment +4.0mm
- Depth adjustment +3.0mm forward with suitable front locking device
- 100 lb load rating (45 kg)

Dynapro 16 Full Extension Slide, 100 lb (45 kg)



Drawer Length	Nominal Length	Min Installation Depth	Max Installation Depth	Item No.	PU
229 (9")	262 (10 5/16")	273 (10 3/4")	352 (13 7/8")	F130135003604	5
305 (12")	323 (12 23/32")	327 (12 7/8")	370 (14 9/16")	F130135004604	5
381 (15")	399 (15 23/32")	403 (15 7/8")	446 (17 9/16")	F130135005604	5
457 (18")	475 (18 11/16")	479 (18 27/32")	522 (20 9/16")	F130135006604	5
533 (21")	551 (21 11/16")	555 (21 27/32")	598 (23 17/32")	F130135007604	5



PU - Packaging unit

	Description	Adjustments	Item No.	PU
	(Must order separately)			
	1 Front locking device, left	height, side	F134125000633	200
R.M.	Front locking device, right	height, side	F134125001633	200
-	Front locking device, set	height, side	F134101400104	5
7	2 3D Flanged front locking device, left	height, side, depth	F134108942233	200
	3D Flanged front locking device, right	height, side, depth	F134108943233	200
5	3 3D Front locking device, left	height, side, depth	F134108947233	200
	3D Front locking device, right	height, side, depth	F134108948233	200
	4 2D Flanged front locking device, left	height, side	F134108944233	200
	2D Flanged front locking device, right	height, side	F134108945233	200
	5 2D Front locking device, left	height, side	F134108950233	200
5	2D Front locking device, right	height, side	F134108951233	200
	6 Narrow front locking device, left	height	F134100699233	200
	Narrow front locking device, right	height	F134100700233	200

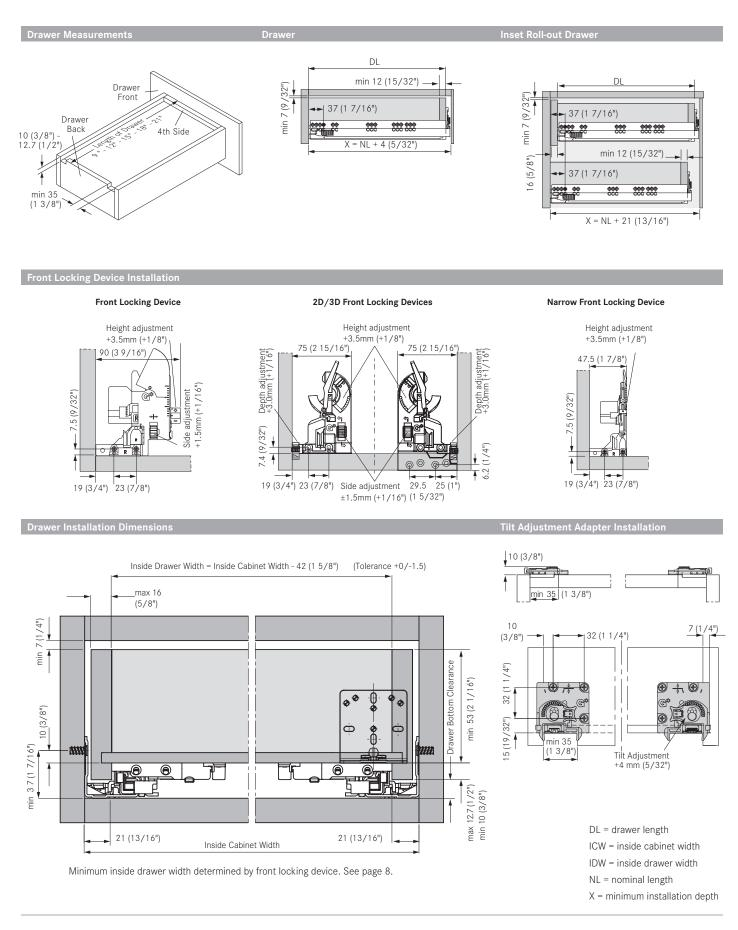
and an and an	Description	Item No.	PU
	(Must order separately)		
the star	Rear mounting brackets, non-handed for 12"-21" slides, each	7950.VE300	300
	8 Narrow rear mounting brackets, non-handed for 12"-21" slides, each	7951.VE300	300
SC SC SC	9 Rear mounting sockets for 9" slides, set	00433-37	5
	Set Includes: left and right sockets, (4) #M5 x 8 screw		
	Tilt adjustment adapter, left	F134 125 002 233	200
	Tilt adjustment adapter, right	F134125003233	200
	Front locking device and adjustment adapter set	F134 125 074 517	1
	Set Includes: Front locking device set and tilt adjustment adapter set		

PU - Packaging unit

G*

Dynapro 16, Full Extension Slide, 3D

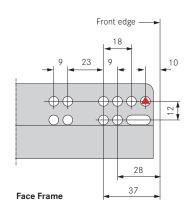
Integrated Soft-close with optional 4-dimensional adjustment for 16mm (5/8") drawer material

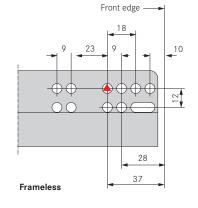


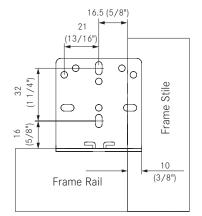


Drawer Material Thickness	16mm (5/8")
Dynamic Load	100 lb (45 kg)
Static Load	100 lb (45 kg)

Mounting Position for Front Cabinet Profile

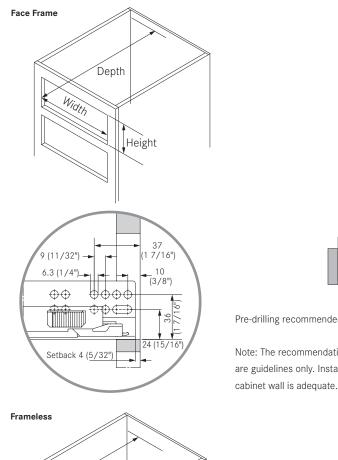


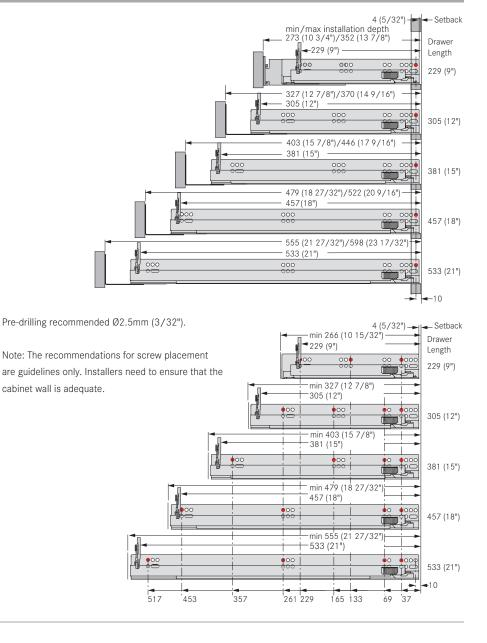




See page 9 for additional rear mounting brackets







Depth

Height

Width

Dynapro 16, Heavy Duty and Extended Length Slide, 3D

Integrated Soft-close with optional 4-dimensional adjustment for 16mm (5/8") drawer material



- Face frame or frameless applications from 12.7mm (1/2") up to 16mm (5/8") drawer material
- Face frame application must be blocked out
- Full extension with a synchronized mechanism
- Fully enclosed soft-close liquid damping system
- Self-latching front locking devices have comfortable release levers for drawer removal and installation
- Height adjustment +3.5mm
- Side adjustment ±1.5mm
- Tilt adjustment +4.0mm
- Depth adjustment +4.5mm (optional)
- 132 lb load rating (60 kg) heavy duty
- 110 lb load rating (50 kg) extended length

Dynapro 16 Full Extension Slide, 132 lb (60 kg) and 110 lb (50 kg)



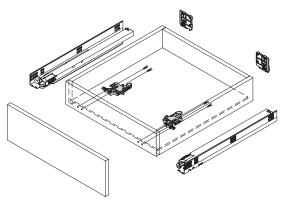
Drawer Length	Nominal Length	Min Installation Depth	Item No.	PU
457 (18")	475 (18 11/16")	479 (18 27/32")	F130135008604	5
533 (21")	551 (21 11/16")	555 (21 27/32")	F130135009604	5
610 (24")	628 (24 23/32")	632 (24 7/8")	F130135010604	5
686 (27")*	704 (27 23/32")	708 (27 7/8")	F130135011604	5
762 (30")*	780 (30 23/32")	784 (30 7/8")	F130135012604	5
*Extended lengths	110 lb (50 kg)			

Note: Heavy duty and extended length slides must be blocked out for face frame application.

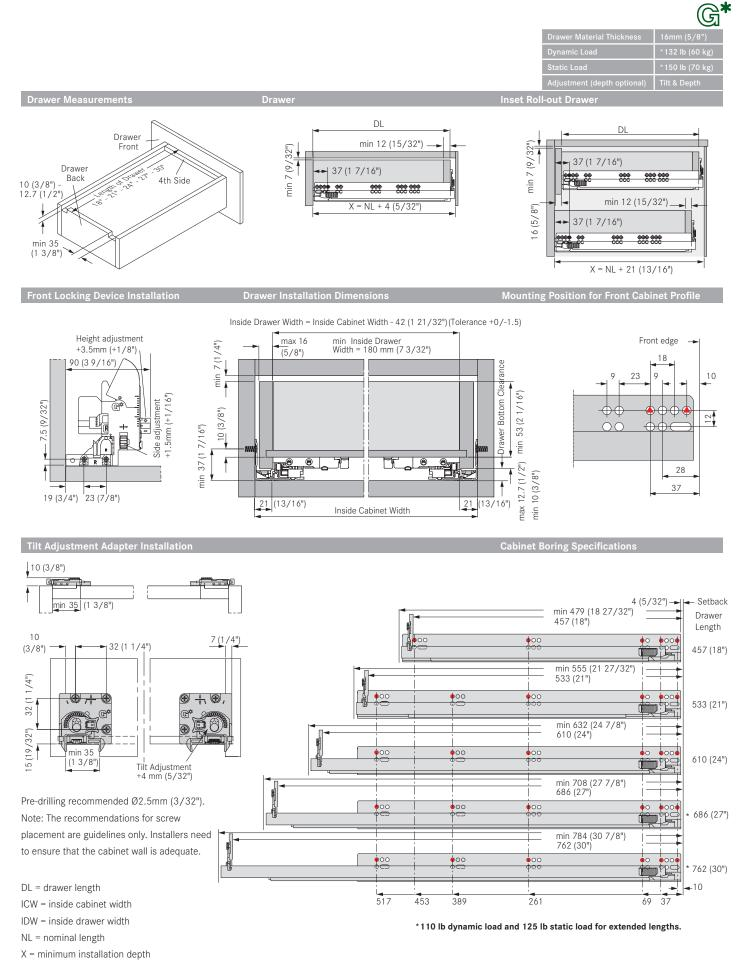
Front Locking Devices and Adjustment Adapters



(Must order separately) Front locking device, left height, side F134125000633 200 Front locking device, right height, side F134125001633 200 height, side F134101400104 Front locking device, set 5 2 Tilt adjustment adapter, left F134125002233 200 Tilt adjustment adapter, right F134125003233 200 3 Front locking device and adjustment adapter set F134125074517 1 Set Includes: Front locking device set and tilt adjustment adapter set 4 Depth adjustment for drawer front, left and right, set, optional F134101002104 5



PU - Packaging unit



All dimensions in millimeters.

Dynapro 16, Tipmatic

Tipmatic full extension for 16mm (5/8") drawer material



- Integrated Tipmatic
- Full extension with a synchronized mechanism
- Designed for drawers without pulls
- Face frame or frameless applications from 12.7mm (1/2") up to 16mm (5/8") drawer material
- Secure and smooth operation even if drawer is pulled open
- Self-latching front locking devices have comfortable release levers for drawer removal and installation
- Height adjustment +3.5mm with front locking device
- Drawer widths should not exceed 26" wide

Dynapro 16 Tipmatic Full Extension Slide, 88 lb (40 kg)

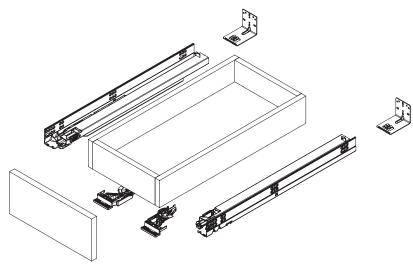


Drawer Length	Nominal Length	Min Installation Depth	Item No.	PU
381 (15")	399 (15 23/32")	403 (15 7/8")	F130116432204	5
457 (18")	475 (18 11/16")	479 (18 27/32")	F130116433204	5
533 (21")	551 (21 11/16")	555 (21 27/32")	F130116434204	5

Front Locking Devices and Rear Mounting Brackets



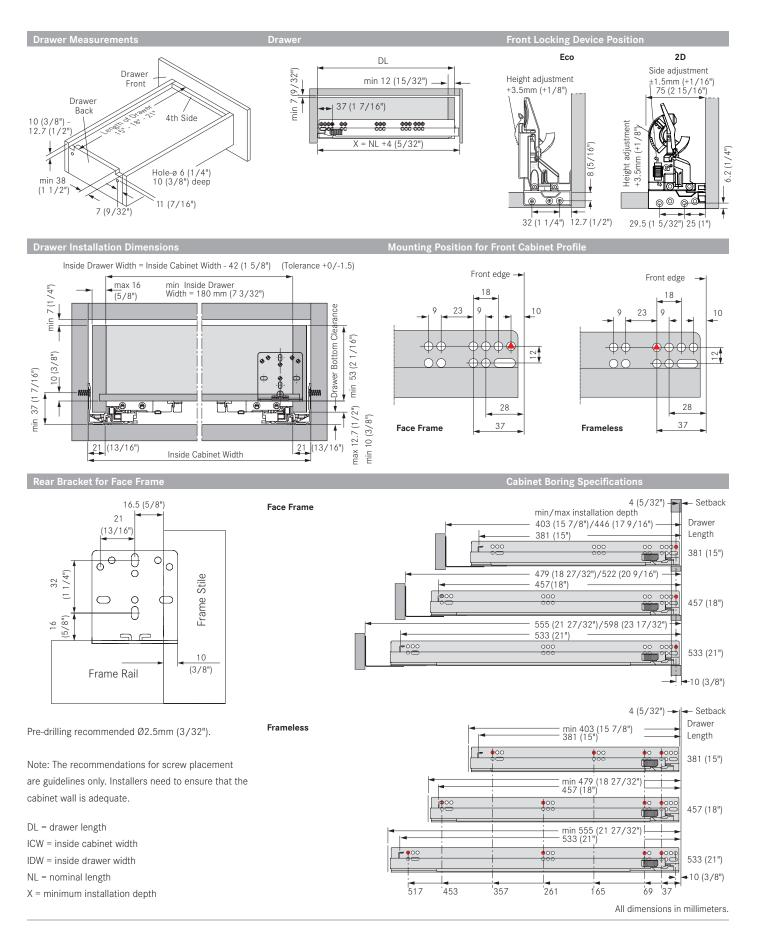
Description	Adjustments	Item No.	PU
(Must order separately)			
Eco flanged front locking device, left	height	F134116420233	200
Eco flanged front locking device, right	height	F134116421233	200
Eco flanged front locking device, set	height	F134116422204	5
2D Flanged front locking device, left	height, side	F134 108 944 233	200
2D Flanged front locking device, right	height, side	F134108945233	200
Rear mounting brackets, non-handed for 12"-21" slides, each		7950.VE300	300



PU - Packaging unit

www.grassusa.com






Dynapro Tipmatic Soft-close

For 16mm (5/8") drawer material



- Face frame or frameless applications from 12.7mm (1/2") up to 16mm (5/8") drawer material
- · Mechanical opening system for handle-free fronts
- Combines Tipmatic function with Soft-close damping
- Tool-free assembly of the Tipmatic Soft-close unit
- One unit for nominal lengths 305mm (12") up to 762mm (30")
- 3-tier adjustment for the opening force
- Wide activation zone due to synchronization bar
- Works with all Dynapro types including heavy duty
- Works with Vionaro drawers
- Dynapro Tipmatic Soft-close works with all Dynapro front locking devices
- For drawer widths up to 1168mm (46")

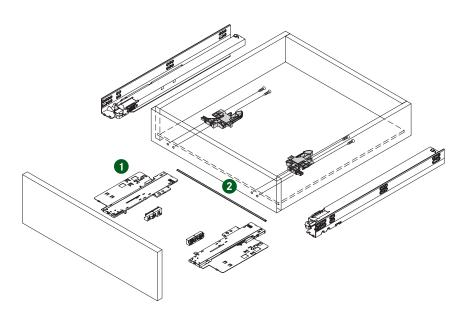
Tipmatic Soft-close



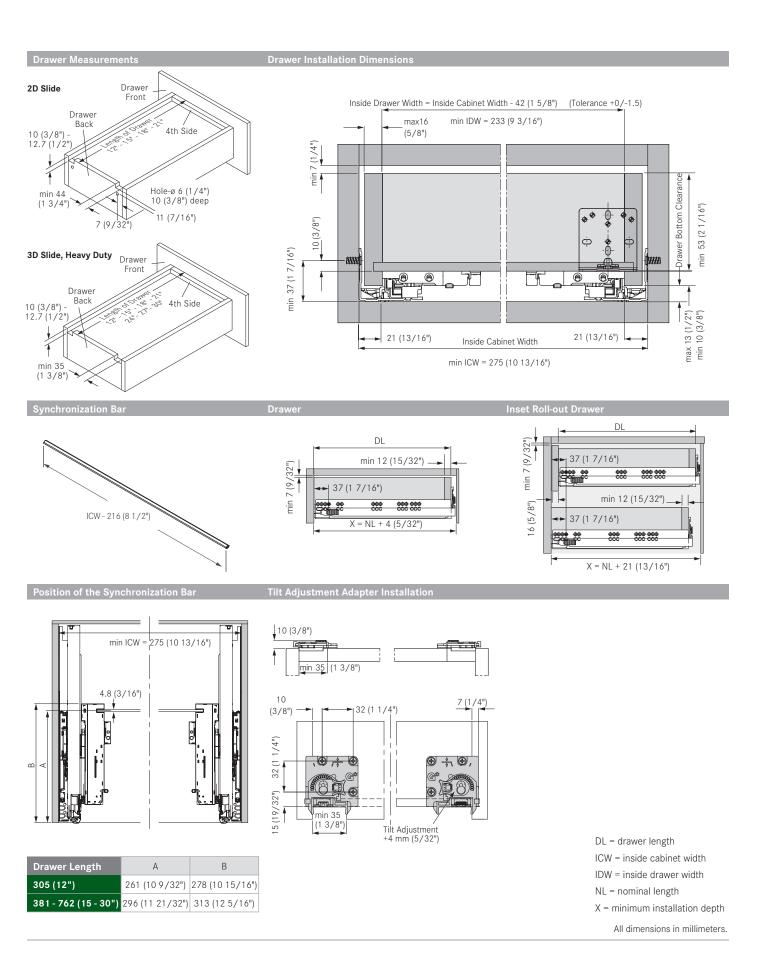
Description	Item No.	PU
(Must order separately)		
Tipmatic Soft-close set, unit and activator	F134109323607	10
2 Tipmatic synchronization bar - cut to length, 952mm (37 1/2")	F134109410207	10

Note: Tipmatic Soft-close does not work with 9" slides.

Drawer Length	Nominal Length	Min Inst. Depth	Max Inst. Depth
305 (12")	323 (12 23/32")	327 (12 7/8")	370 (14 9/16")
381 (15")	399 (15 23/32")	403 (15 7/8")	446 (179/16")
457 (18")	475 (18 11/16")	479 (18 27/32")	522 (20 9/16")
533 (21")	551 (21 11/16")	555 (21 27/32")	598 (23 17/32")
610 (24")	628 (24 23/32")	632 (24 7/8")	-
686 (27")	704 (27 23/32")	708 (27 7/8")	-
762 (30")	780 (24 23/32")	784 (30 7/8")	-



PU - Packaging unit



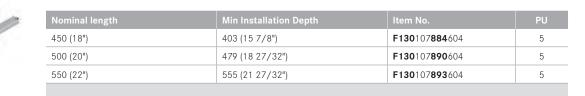
Dynapro Pull Out Shelf

Base Panel Mount Drawer Slides and 1D Front Locking Device Set



- Full extension with a synchronized mechanism
- Soft-close damping system
- Lower cabinet members allow for pull-out shelf
- Suitable for inset shelves
- Height adjustment +3.5mm with front locking device
- 88 lb load rating (40 kg)
- For frameless cabinetry

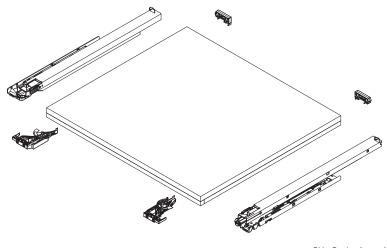
Dynapro Base Panel Mount Drawer Slides, 88 lb (40 kg)



Front Locking Device



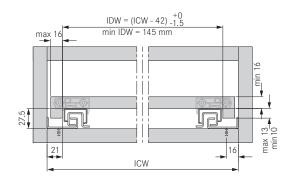
Description	Item No.	PU
(Must order separately)		
1D Front locking device & shelf holder, set	F134107411517	50



PU - Packaging unit

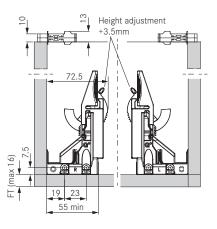


	Dynamic Load	88 lb (40 kg)
	Static Load	100 lb (45 kg)
Pull Out Shelf		

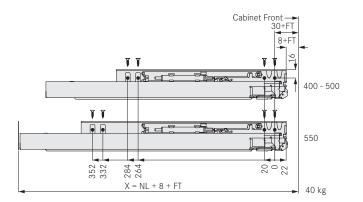


Front Locking Device Installation

Drawer Measurements

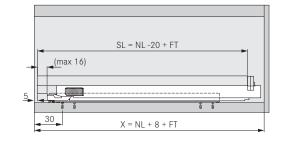






FT = front thickness ICW = inside cabinet width IDW = inside drawer width NL = nominal length SL = shelf length

X = minimum installation depth



Shelf Holder Installation



Dynapro 19, Full Extension Slide, 2D

Integrated Soft-close with optional 3-dimensional adjustment for 19mm (3/4") drawer material

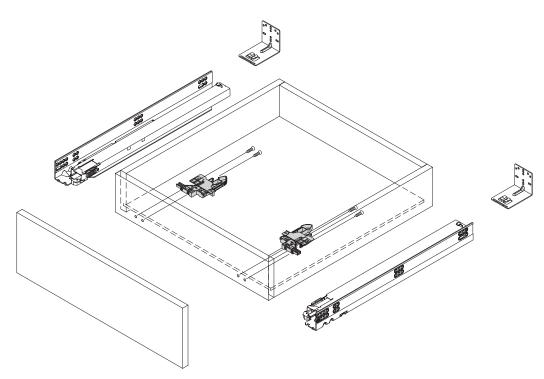


- Face frame or frameless applications from 16mm (5/8") up to 19mm (3/4") drawer material
- Full extension with a synchronized mechanism
- Fully enclosed soft-close liquid damping system
- Self-latching front locking devices have easy release levers for drawer removal and installation
- · Integrated 2-dimensional adjustment for alignment
- Height adjustment +3.5mm with suitable front locking device
- Side adjustment ± 1.5 mm with suitable front locking device
- Depth adjustment +3.0mm forward with suitable front locking device
- 100 lb load rating (45 kg)

Dynapro 19 Full Extension Slide, 100 lb (45 kg)



Drawer Length	Nominal Length	Min Installation Depth	Max Installation Depth	Item No.	PU
229 (9")	262 (10 5/16")	273 (10 3/4")	352 (13 7/8")	F130135030604	5
305 (12")	323 (12 23/32")	327 (12 7/8")	370 (14 9/16")	F130135031604	5
381 (15")	399 (15 23/32")	403 (15 7/8")	446 (17 9/16")	F130135032604	5
457 (18")	475 (18 11/16")	479 (18 27/32")	522 (20 9/16")	F130135033604	5
533 (21")	551 (21 11/16")	555 (21 27/32")	598 (23 17/32")	F130135034604	5



PU - Packaging unit

Descrip		Adjustments	Item No.	PU
(Must or	der separately)			
Tront lo	cking device, left	height, side	F134125000633	200
Front lo	cking device, right	height, side	F134125001633	200
Front lo	cking device, set	height, side	F134101400104	5
2 3D Flan	ged front locking device, left	height, side, depth	F134108942233	200
3D Flan	ged front locking device, right	height, side, depth	F134108943233	200
3 3D Fron	t locking device, left	height, side, depth	F134108947233	200
3D Fron	t locking device, right	height, side, depth	F134108948233	200
4 2D Flan	ged front locking device, left	height, side	F134 108 944 233	200
2D Flan	ged front locking device, right	height, side	F134108945233	200
5 2D Fron	t locking device, left	height, side	F134108950233	200
2D Fron	t locking device, right	height, side	F134108951233	200
6 Narrow	front locking device, left	height	F134100699233	200
Narrow	front locking device, right	height	F134100700233	200
Eco fror	t locking device, left	height	F134101221233	200
Eco fror	t locking device, right	height	F134101222233	200
Eco fror	t locking device, set	height	F134101220517	5
8 Eco flan	ged front locking device, left	height	F134116420233	200
Eco flan	ged front locking device, right	height	F134116421233	200
Eco flan	ged front locking device, set	height	F134116422204	5

0	
	and a star
3	1000
4	24 - 5 - 5 - 5 - 5 - 5 - 5 - 5 - 5 - 5 -
	1000
2	Le Mos
8	the Mit

Description	Item No.	PU
(Must order separately)		
Rear mounting brackets, non-handed for 12"-21" slides, each	7950.VE300	300
Narrow rear mounting brackets, non-handed for 12"-21" slides, each	7951.VE300	300
Rear mounting sockets for 9" slides, set	00433-37	5
Set Includes: left and right sockets, (4) #M5 x 8 screw		

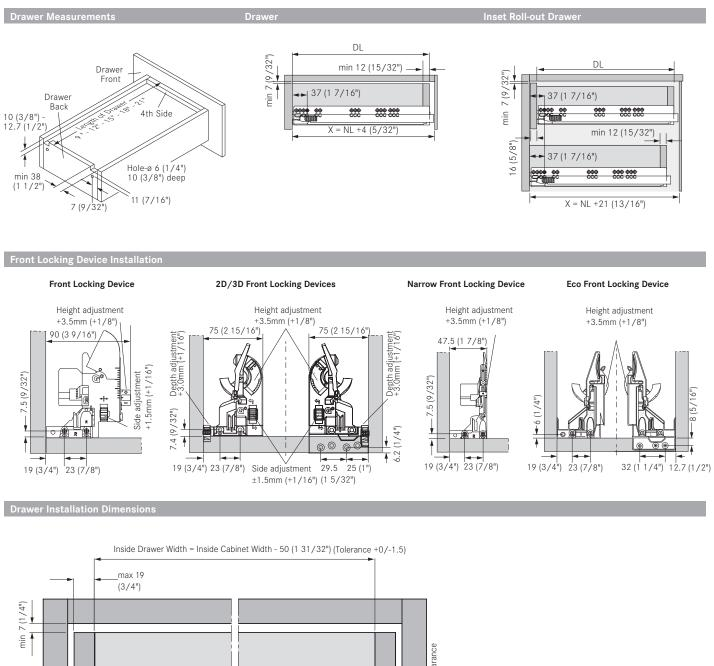
Rear Mounting Brackets

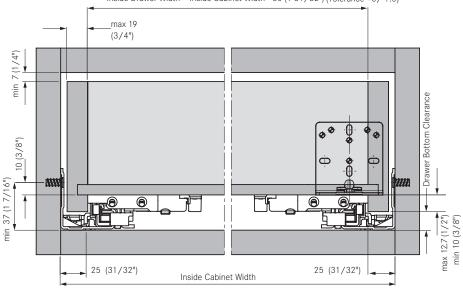
9

10

Dynapro 19, Full Extension Slide, 2D

Integrated Soft-close with optional 3-dimensional adjustment for 19mm (3/4") drawer material






Minimum inside drawer width determined by front Locking device. See page 8.

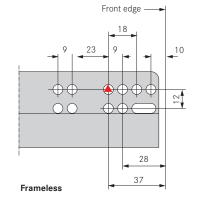
DL = drawer length ICW = inside cabinet width IDW = inside drawer width NL = nominal length X = minimum installation depth

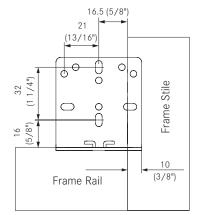


	Drawer Material Thickness	19mm (3/4")
	Dynamic Load	100 lb (45 kg)
	Static Load	100 lb (45 kg)
Rear Bra	cket for Face Frame	

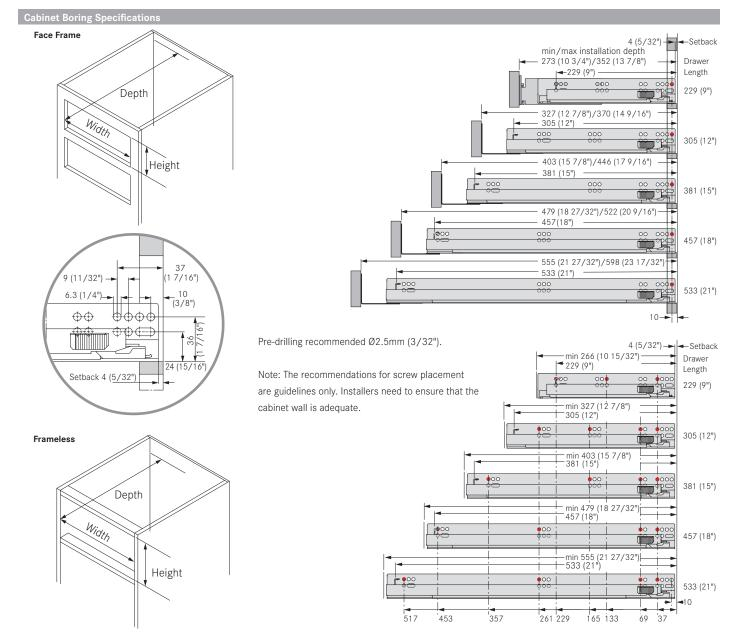
Mounting Position for Front Cabinet Profile







See page 9 for additional rear mounting brackets



Dynapro 19, Full Extension Slide, 3D

Integrated Soft-close with optional 4-dimensional adjustment for 19mm (3/4") drawer material

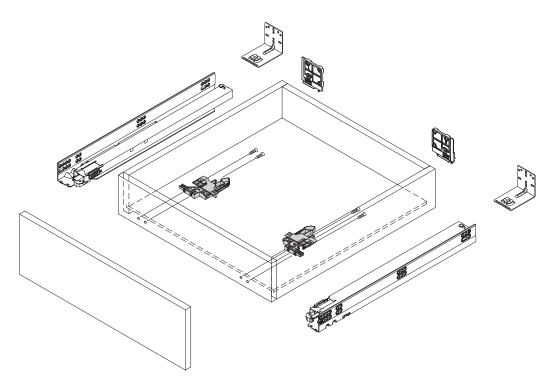


- Face frame or frameless applications from 16mm (5/8") up to 19mm (3/4") drawer material
- Full extension with a synchronized mechanism
- Fully enclosed soft-close liquid damping system
- Self-latching front locking devices have comfortable release levers for drawer removal and installation
- Height adjustment +3.5mm with suitable front locking device
- Side adjustment $\pm 1.5 \text{mm}$ with suitable front locking device
- Tilt adjustment +4.0mm
- Depth adjustment +3.0mm forward with suitable front locking device
- 100 lb load rating (45 kg)

Dynapro 19 Full Extension Slide, 100 lb (45 kg)



Drawer Length	Nominal Length	Min Installation Depth	Max Installation Depth	Item No.	PU
229 (9")	262 (10 5/16")	273 (10 3/4")	352 (13 7/8")	F130135022204	5
305 (12")	323 (12 23/32")	327 (12 7/8")	370 (14 9/16")	F130135023604	5
381 (15")	399 (15 23/32")	403 (15 7/8")	446 (17 9/16")	F130135024604	5
457 (18")	475 (18 11/16")	479 (18 27/32")	522 (20 9/16")	F130135025604	5
533 (21")	551 (21 11/16")	555 (21 27/32")	598 (23 17/32")	F130135026604	5



PU - Packaging unit

	Description	Adjustments	Item No.	PU
	(Must order separately)			
4	Front locking device, left	height, side	F134125000633	200
RA	Front locking device, right	height, side	F134125001633	200
-	Front locking device, set	height, side	F134101400104	5
5	2 3D Flanged front locking device, left	height, side, depth	F134108942233	200
	3D Flanged front locking device, right	height, side, depth	F134108943233	200
5	3 3D Front locking device, left	height, side, depth	F134108947233	200
	3D Front locking device, right	height, side, depth	F134108948233	200
	4 2D Flanged front locking device, left	height, side	F134108944233	200
	2D Flanged front locking device, right	height, side	F134108945233	200
	5 2D Front locking device, left	height, side	F134108950233	200
7	2D Front locking device, right	height, side	F134108951233	200
	Narrow front locking device, left	height	F134100699233	200
	Narrow front locking device, right	height	F134100700233	200

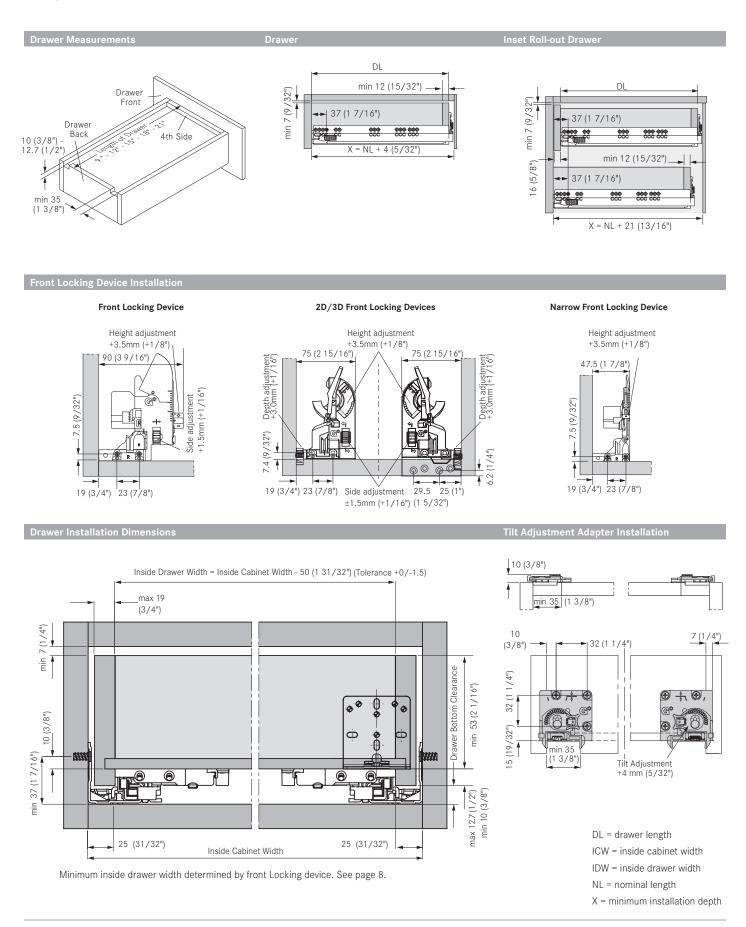
and an and an	Description	Item No.	PU
	(Must order separately)		
the star	Rear mounting brackets, non-handed for 12"-21" slides, each	7950.VE300	300
	8 Narrow rear mounting brackets, non-handed for 12"-21" slides, each	7951.VE300	300
E SE	9 Rear mounting sockets for 9" slides, set	00433-37	5
	Set Includes: left and right sockets, (4) #M5 x 8 screw		
	10 Tilt adjustment adapter, left	F134125002233	200
5	Tilt adjustment adapter, right	F134125003233	200
10	Front locking device and adjustment adapter set	F134 125 074 517	1
	Set Includes: Front locking device set and tilt adjustment adapter set		

PU - Packaging unit

G*

Dynapro 19, Full Extension Slide, 3D


Integrated Soft-close with optional 4-dimensional adjustment for 19mm (3/4") drawer material

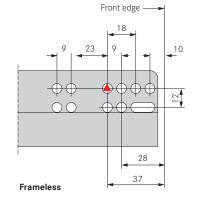


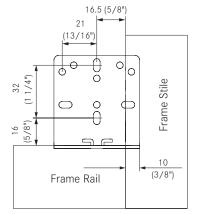


	Drawer Material Thickness	19mm (3/4")
	Dynamic Load	100 lb (45 kg)
	Static Load	100 lb (45 kg)
Rear Bra	cket for Face Frame	

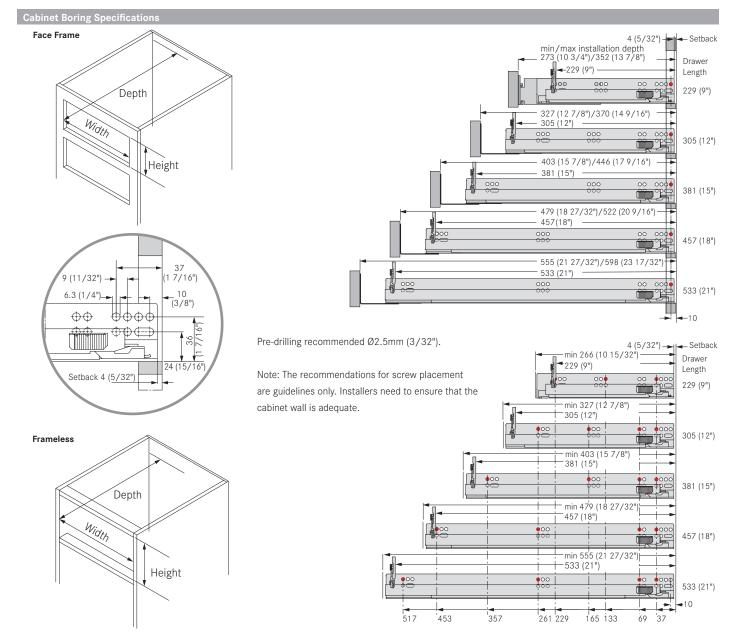
Mounting Position for Front Cabinet Profile







See page 9 for additional rear mounting brackets



Dynapro 19, Heavy Duty and Extended Length Slide, 3D

Integrated Soft-close with optional 4-dimensional tilt adjustment for 19mm (3/4") drawer material



- Face frame or frameless applications from 16mm (5/8") up to 19mm (3/4") drawer material
- Face frame application must be blocked out
- Full extension with a synchronized mechanism
- Fully enclosed soft-close liquid damping system
- Self-latching front locking devices have comfortable release levers for drawer removal and installation
- Height adjustment +3.5mm
- Side adjustment ±1.5mm
- Tilt adjustment +4.0mm
- Depth adjustment +4.5mm (optional)
- 132 lb load rating (60 kg) heavy duty
- 110 lb load rating (50 kg) extended length

Dynapro 19 Full Extension Slide, 132 lb (60 kg) and 110 (50 kg)



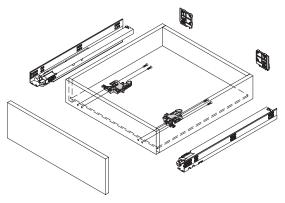
Drawer Length	Nominal Length	Min Installation Depth	Item No.	PU
457 (18")	475 (18 11/16")	479 (18 27/32")	F130135027604	5
533 (21")	551 (21 11/16")	555 (21 27/32")	F130135028604	5
610 (24")	628 (24 23/32")	632 (24 7/8")	F130135427604	5
686 (27")*	704 (27 23/32")	708 (27 7/8")	F130136064604	5
762 (30")*	780 (30 23/32")	784 (30 7/8")	F130135029604	5

Note: Heavy duty and extended length slides must be blocked out for face frame application.

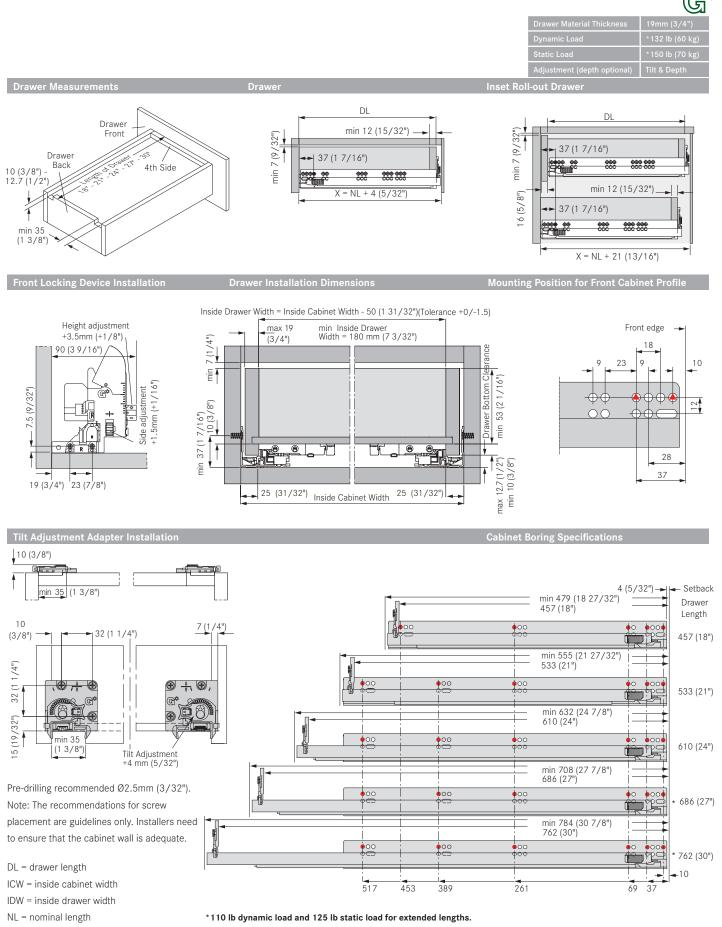
Front Locking Devices and Adjustment Adapters



(Must order separately) Front locking device, left height, side F134125000633 200 Front locking device, right height, side F134125001633 200 height, side F134101400104 Front locking device, set 5 2 Tilt adjustment adapter, left F134125002233 200 Tilt adjustment adapter, right F134125003233 200 3 Front locking device and adjustment adapter set F134125074517 1 Set Includes: Front locking device set and tilt adjustment adapter set 4 Depth adjustment for drawer front, left and right, set, optional F134101002104 5







X = minimum installation depth

All dimensions in millimeters.


Dynapro Tipmatic Soft-close

For 19mm (3/4") drawer material



- Face frame or frameless applications from 16mm (5/8") up to 19mm (3/4") drawer material
- · Mechanical opening system for handle-free fronts
- Combines Tipmatic function with Soft-close damping
- Tool-free assembly of the Tipmatic Soft-close unit
- One unit for nominal lengths 305mm (12") up to 762mm (30")
- 3-tier adjustment for the opening force
- Wide activation zone due to synchronization bar
- Works with all Dynapro types including heavy duty
- Works with Vionaro drawers
- Dynapro Tipmatic Soft-close works with all Dynapro front locking devices
- For drawer widths up to 1168mm (46")

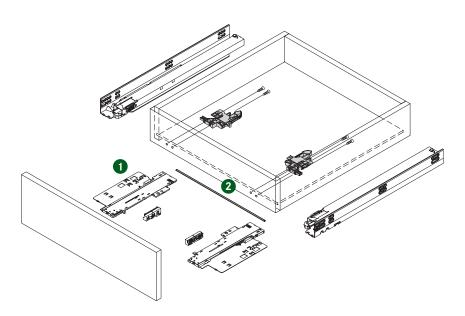
Tipmatic Soft-close

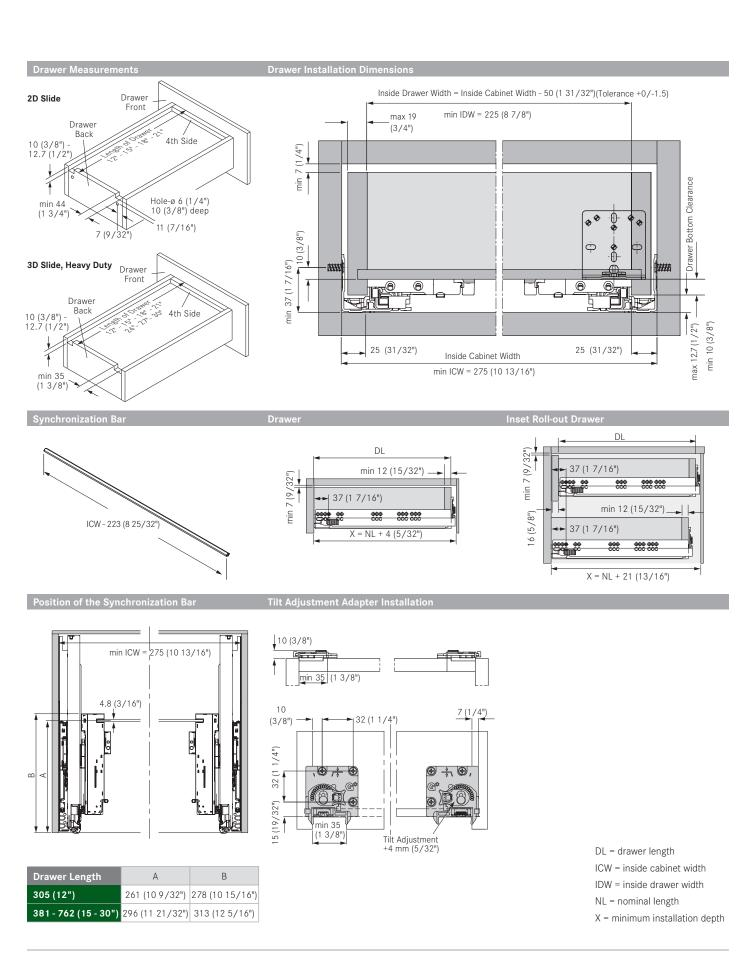


Description	Item No.	PU
(Must order separately)		
Tipmatic Soft-close set, unit and activator	F134109323607	10
Tipmatic synchronization bar - cut to length, 952mm (37 1/2")	F134109410207	10

Note: Tipmatic Soft-close does not work with 9" slides.

Drawer Length	Nominal Length	Min Inst. Depth	Max Inst. Depth
305 (12")	323 (12 23/32")	327 (12 7/8")	370 (14 9/16")
381 (15")	399 (15 23/32")	403 (15 7/8")	446 (179/16")
457 (18")	475 (18 11/16")	479 (18 27/32")	522 (20 9/16")
533 (21")	551 (21 11/16")	555 (21 27/32")	598 (23 17/32")
610 (24")	628 (24 23/32")	632 (24 7/8")	-
686 (27")	704 (27 23/32")	708 (27 7/8")	-
762 (30")	780 (24 23/32")	784 (30 7/8")	-






Accessories and Assembly Aids

Dynapro

Assembly Aids





Inset Bracket Set



Drawer Drilling Template for drilling front locking devices, drawer hole hook, or adjustment adapters

The non-flanged FLD drilling jig is used for mounting non-flange front locking devices to the drawer box for Dynapro, Elite Plus and Maxcess.

The GRASS centering drill bit is used for pre-drilling countersink wood screws, Ø 2.5mm

The Dynapro rear tilt adapter jigs are designed for locating the position of the tilt adapter on the drawer box back. The jigs are available for 16mm and 19mm drawer material.

- For face frame inset applications with Dynapro
- · Works with all inset applications
- Bracket mounts behind the face • frame, minimum 12.7mm (1/2") frame offset required
- Slide attaches easily with one screw
- Includes guide markings for proper setbac

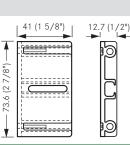
00	aony with	
е	0	
ck	-	
	0	

Description	Item No.	PU
Drilling template - Drawer	F146109874299	1
Drilling template - Cabinet member	F146101348507	1
Non-flanged FLD Drilling Jig	00004	1
Centering drill bit	35692-01	1
Dynapro Rear Tilt Adapter Drilling Jig 16mm	00005	1
Dynapro Rear Tilt Adapter Drilling Jig 19mm	00006	1

Description	Item No.	PU
Inset bracket set	13901-37	1
Inset bracket set	13901-08	50

Polybag set consists of:

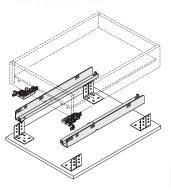
- 2 Universal Inset Bracket ABS Brown
- 2 8 X 32 Tapped Insert for Inset bracket
- 4 #7 X 2" mounting screws
- 2 #8 32 X 1/2" Machine Screw FHP
- 1 Instructions



Interior Drawer Bracket



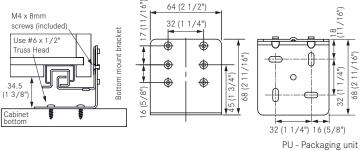
- Used to mount slides to a cabinet bottom or shelf for interior roll out trays.
- Works with Dynapro and Nova Pro Scala drawer slides



Description	Item No.	PU
Interior drawer bracket, set	00443-40	25

Set consists of:

- 4 non-handed, zinc plated, steel brackets
- 8 M4 screws to attach slides to brackets
- 8 #8 x 5/8" PHP screws to mount brackets to cabinet



Accessories and Assembly Aids



Dynapro

Screws				
Euro Screw, Nickel-plated				
(684a -		Description	Item No.	PU
		Euro Screw 11mm (7/16") Pozi	499.360.61.1015	500
	HHHHH (SP)	Euro Screw 13mm (1/2") Pozi	499.360.61.3015	500
Wood Screw, Nickel-plated				
		Description	Item No.	PU
Matter		#6 x 5/8" FHP, NI	81001-43	500
•		#6 x 3/4" FHP, NI	81003-43	500
Bumper Pads				
Bumper Pads, Self-adhesive				
		Description	Item No.	PU
		Bumper pad, clear, 2.5mm	63407-99	288
		Bumper pad, clear, 2.5mm	63407-47	7200
AirSoft Bumper Pads, Self-adhesive				
		Description	Item No.	PU
		AirSoft Bumper pad, clear, 5mm	63481-43	500
		AirSoft Bumper pad, clear, 5mm	63483-30	5000
Bumper Pads, Self-adhesive				
		Description	Item No.	PU
		Bumper pad, clear, 7mm	630.000.03.0750	1088
		Bumper pad, clear, 10mm	630.000.03.1050	1050
		Bumper pad, clear, 12mm	630.000.02.1250	5000
Bumper Pads, Self-adhesive				
		Description	the weakle	
		Description	Item No.	PU
		Bumper pad, clear, 3mm	31002-43	500
		Bumper pad, clear, 1.5mm	31004-43	500



Sensomatic combines handle-free opening with the ever popular Soft-closing action

Just tap anywhere on the drawer front and the drawer opens automatically.

The Sensomatic is an electro-mechanical opening system that works with the Dynapro slide system. A simple installation process creates a superior drawer system.





Versatile, Efficient, Exciting: Lightly touch the front panel and the drawers will open as if by magic. Fully automatic, electrically powered.



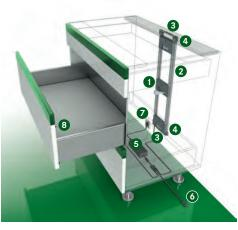
SENSOMATIC OPENING SYSTEM

Sensomatic, an electro-mechanical opening system that can be activated by a light touch anywhere on the surface of the drawer front. At the touch, the drawers glide open in one smooth motion. With the touch-sensitive Sensomatic device all you need is a gentle touch anywhere on the drawer front to automatically open the drawers. The action is steady and precise. The perfect movement for today's functional requirements.


Sensomatic is extremely efficient in regard to power consumption and occupied space. The Sensomatic needs only one drive unit for cabinet widths up to 47 1/4" (1200mm) regardless of the weight. Accessories such as wire baskets, trash can receptacles, or roll out trays can be fitted with the Sensomatic system without modification. It has never been easier to open a drawer and never easier to close a drawer. Sensomatic together with Soft-close offers all the advantages of handle free opening with the elegance and functionality of a soft-closing action. These functions together guarantee your operating convenience at the highest level.

Sensomatic

Standard cabinet with horizontal wooden stretcher

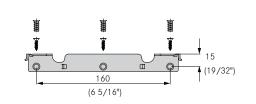


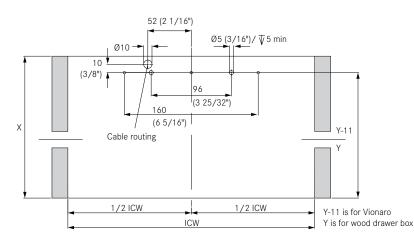
- Electro-mechanical opening system
- Sensomatic works with any Dynapro drawer design
- · Activated by a light touch anywhere on the drawer front
- One drive unit for cabinets widths up to 47 1/4" (1200mm)
- Soft-closing action pulls the drawer closed
- · Ideal for accessories such as wire baskets, waste bins, or roll-out trays
- Full extension for maximum access to drawer contents

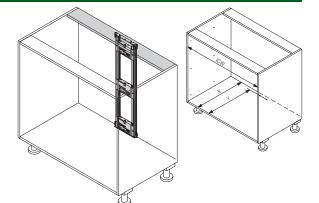


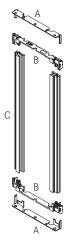
Mounting Dimensions

Fixing brackets positioned at top and bottom

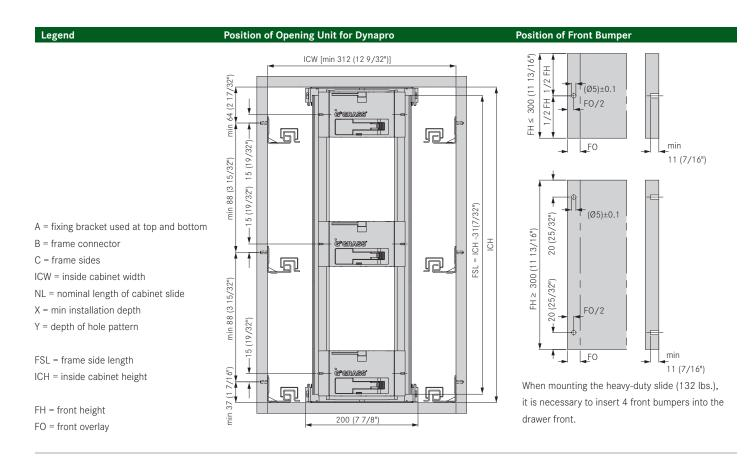






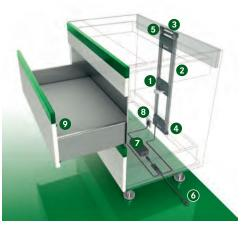


Mounting dimensions Dynapro	Х	Y	Min ICW
Wood back panel	NL + 15 (19/32")	NL	312 (12 9/32")




Sensomatic for Dynapro

Standard cabinet with vertical wooden stretcher



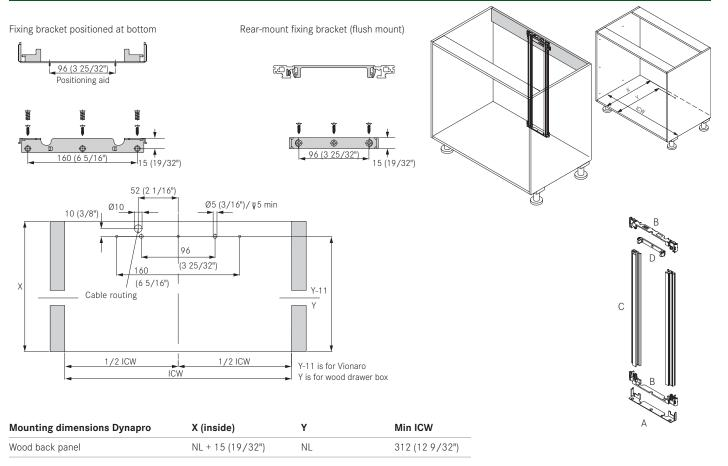
- Electro-mechanical opening system
- Sensomatic works with any Dynapro drawer design
- · Activated by a light touch anywhere on the drawer front
- One drive unit for cabinets widths up to 47 1/4" (1200mm)
- Full extension for maximum access to drawer contents
- Soft-closing action pulls the drawer closed
- Ideal for accessories such as wire baskets, waste bins, or roll-out trays



PU - Packaging unit

48



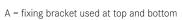


Legend

Position of Opening Unit for Dynapro

ICW [min 312 (12 9/32")]

Position of Front Bumper

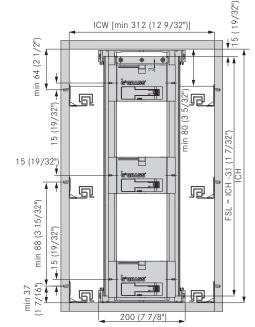


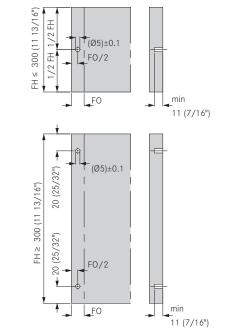
- B = frame connector
- C = frame sides
- D = Rear mount fixing bracket, flush
- ICW = inside cabinet width
- NL = nominal length of cabinet slide
- X = min installation depth
- Y = depth of hole pattern

FSL = frame side length ICH = inside cabinet height

FH = front height

FO = front overlay

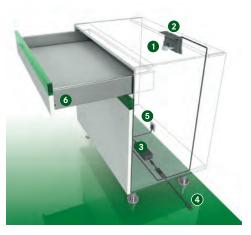




When mounting the heavy-duty slide (132 lbs.), it is necessary to insert 4 front bumpers into the drawer front.

Sensomatic for Dynapro

Single drawer with top mounting



- Electro-mechanical opening system
- Sensomatic works with any Dynapro drawer design
- · Activated by a light touch anywhere on the drawer front
- One drive unit for cabinets widths up to 47 1/4" (1200mm)
- Full-extension for maximum access to drawer contents
- · Soft-closing action pulls the drawer closed
- · Ideal for accessories such as wire baskets, waste bins, or roll-out trays

 Image: Opening Unit
 Item No.
 PU

 For Dynapro
 F121100268607
 10

 PU - 10 pieces, individually packaged
 PU
 PU

2 Frame for Top Assembly



	Item No.	PU
Height 120mm (4 23/32")	F121100272207	10

Note: product lead time approximately 12 weeks.

3 Power Supply Unit



	Item No.	PU
Power supply unit	F121100269607	10

PU = 10 pieces, individually packaged. One power supply operates up to 30 opening units

4 Connection Cable with 2-way-adapter

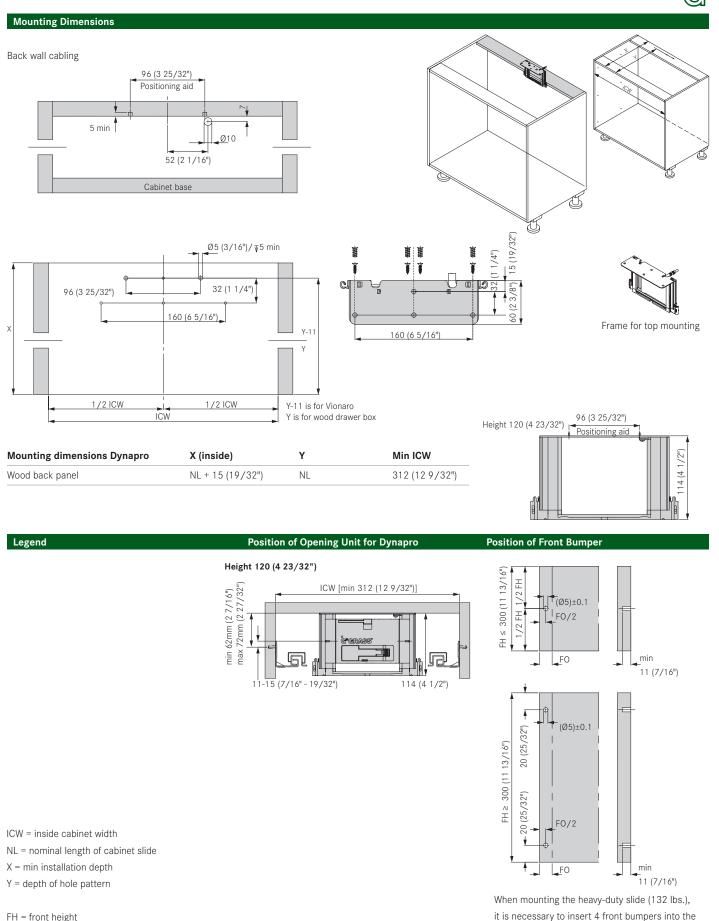


5 Power Cord, 1.8 m (6')

	Type of plug	Item No.	PU
	Power cord (USA, CA)	F120069760207	10
~			

6 Spring-loaded Front Bumper

	Ø 5mm	Item No.	PU
mil	Front gap 2.2mm	F121100294223	100
Turne	Front gap 3mm	F121100295223	100



FH = front height

FO = front overlay

drawer front.

Sensomatic for Dynapro

Waste bin cabinet with bottom panel frame mounting



- Electro-mechanical opening system
- Sensomatic works with any Dynapro drawer design
- · Activated by a light touch anywhere on the drawer front
- One drive unit for cabinets widths up to 47 1/4" (1200mm)
- · Full-extension for maximum access to drawer contents
- · Soft-closing action pulls the drawer closed

10

· Ideal for accessories such as wire baskets, waste bins, or roll-out trays



Power Supply Unit



	Item No.	PU	
Power supply unit	F121100269607	10	
PU = 10 pieces, individually packaged			

One power supply operates up to 30 opening units

Base Frame for Dynapro F121100271207 10

Connection Cable with 2-way-adapter

	Length	Item No.	PU
	1000mm	F121100289207	10
	1600mm	F121100290207	10
00	2000mm	F121100291207	10
-			

4-way-adapter



Type of plug	Item No.	PU
4-way-adapter	F121100293207	10

Power Cord, 1.8 m (6')



	Type of plug	Item No.	PU
	Power cord (USA, CA)	F120069760207	10
c.			

Spring-loaded Front Bumper



Ø 5mm	Item No.	PU
Front gap 2.2mm	F121100294223	100
Front gap 3mm	F121100295223	100

Sensomatic Kit

52



Set includes: Opening unit: 1 Base frame: 1

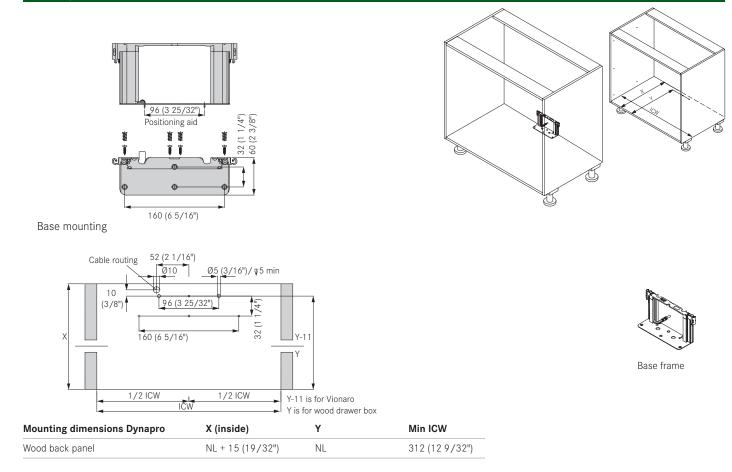
Power supply unit : 1

Power cord: 1 Front bumpers: 4 (F121100294223)

	Item No.	PU
For Dynapro	F121100697201	1
PU = 1 set		

PU - Packaging unit

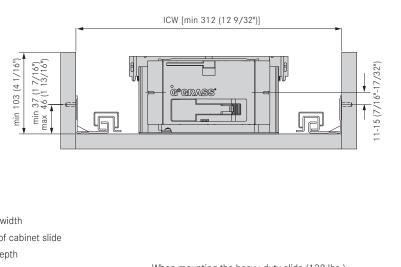


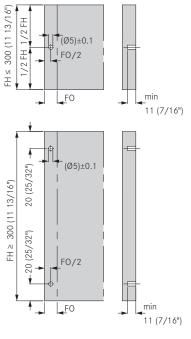


Legend

Position of Opening Unit for Dynapro

Position of Front Bumper





ICW = inside cabinet width

NL = nominal length of cabinet slide

X = min installation depth

Y = depth of hole pattern

FH = front height

FO = front overlay

When mounting the heavy-duty slide (132 lbs.), it is necessary to insert 4 front bumpers into the drawer front.



GRASS America Inc. 1202 NC Highway 66 South Kernersville, NC 27284

Phone: 1-800-334-3512 Fax: 1-800-525-8406

www.grassusa.com info@grassusa.com GRASS Canada Inc. 3135 Markham Road Toronto, ON M1X 0B5

Phone: 1-800-461-4975 Fax: 1-416-335-5907

www.grasscanada.com info@grasscanada.com

